UNITED STATES SECURITIES AND EXCHANGE COMMISSION Washington, D.C. 20549

FORM 8-K

CURRENT REPORT Pursuant to Section 13 or 15(d) of the Securities Exchange Act of 1934

Date of Report (Date of earliest event reported): June 28, 2023

Foghorn Therapeutics Inc.

(Exact name of registrant as specified in its charter)

001-39634 (Commission File Number)

47-5271393 (IRS Employer Identification No.)

Delaware (State or other jurisdiction of incorporation)

500 Technology Square, Ste 700 Cambridge, MA

(Address of principal executive offices)

02139 (Zip Code)

(Registrant's telephone number, including area code): (617) 586-3100

Not Applicable (Former name or former address, if changed since last report)

Check the appropriate box below if the Form 8-K filing is intended to simultaneously satisfy the filing obligation of the registrant under any of the following provisions:

Written communications pursuant to Rule 425 under the Securities Act (17 CFR 230.425)

Soliciting material pursuant to Rule 14a-12 under the Exchange Act (17 CFR 240.14a-12)

Pre-commencement communications pursuant to Rule 14d-2(b) under the Exchange Act (17 CFR 240.14d-2(b))

Pre-commencement communications pursuant to Rule 13e-4(c) under the Exchange Act (17 CFR 240.13e-4(c))

Securities registered pursuant to Section 12(b) of the Act:

	Trading	Name of each exchange
Title of each class	Symbol(s)	on which registered
Common Stock, \$0.0001 par value per share	FHTX	The Nasdaq Global Market

Indicate by check mark whether the registrant is an emerging growth company as defined in Rule 405 of the Securities Act of 1933 (§230.405 of this chapter) or Rule 12b-2 of the Securities Exchange Act of 1934 (§240.12b-2 of this chapter). Emerging growth company 🗵

If an emerging growth company, indicate by check mark if the registrant has elected not to use the extended transition period for complying with any new or revised financial accounting standards provided pursuant to Section 13(a) of the Exchange Act.

Item 7.01 Regulation FD Disclosure.

Foghorn Therapeutics Inc. (the "Company") is furnishing as Exhibit 99.1 to this Current Report on Form 8-K a presentation, dated June 2023, which the Company intends to use in meetings with or presentations to investors.

The information in this Item 7.01 (including Exhibit 99.1 attached hereto) is being furnished and shall not be deemed "filed" for purposes of Section 18 of the Exchange Act, or otherwise subject to the liabilities of that section, nor shall it be deemed incorporated by reference into any filing by the Company under the Securities Act or the Exchange Act, except as expressly set forth by specific reference in such filing.

Item 8.01 Other Events.

On June 28, 2023, the Company issued a press release announcing clinical data from its Phase 1 dose escalation safety study of FHD-286 in metastatic uveal melanoma. At this time, the Company does not plan to advance FHD-286 in uveal melanoma independently.

A copy of the Company's press release is attached hereto as Exhibit 99.2 and is incorporated herein by reference.

Item 9.01 Financial Statements and Exhibits.

(d) Exhibits

Exhibit No.

 99.1
 Investor Presentation dated June 2023

 99.2
 Press Release issued on June 28, 2023

Description

SIGNATURES

Pursuant to the requirements of the Securities Exchange Act of 1934, the registrant has duly caused this report to be signed on its behalf by the undersigned hereunto duly authorized.

FOGHORN THERAPEUTICS INC.

/s/ Allan Reine

By:

Allan Reine, M.D. Chief Financial Officer

Date: June 28, 2023

Exhibit 99

FCGHORN® THERAPEUTICS

CORPORATE OVERVIEW

Leveraging unique insights into the chromatin regulatory system to pioneer a new class of precision therapies in oncology and beyond

June 2023

FORWARD LOOKING STATEMENTS

This presentation contains forward-looking statements. All statements other than statements of historical facts contained this presentation are forward-looking statements. In some cases, you can identify forward-looking statements by term such as "could," "may," "might," "will," "likely," "anticipates," "intends," "plans," "seeks," "believes," "estimates," "expects "continues," "projects" or the negative of these terms or other similar expressions, although not all forward-lookir statements contain these words. Forward-looking statements include, but are not limited to, statements concernin the potential outcomes from our collaboration agreements with Lilly and Merck; the initiation, timing, progress and resul of our research and development programs and pre-clinical studies and clinical trials, including with respect to our Phase study of FHD-286 in combination with decitabine or cytarabine in relapsed and/or refractory AML patients and anticipate timing of release of clinical data; our ability to advance product candidates that we may develop and to successful complete preclinical and clinical studies; our ability to leverage our initial programs to develop additional produ candidates using our Gene Traffic Control Platform; the impact of exogeneous factors, including macroeconomic ar geopolitical circumstances, on our and our collaborators' business operations, including our research and developme programs and pre-clinical studies; developments related to our competitors and our industry; our ability to expand th target populations of our programs and the availability of patients for clinical testing; our ability to obtain regulato approval for FHD-286 and any future product candidates from the FDA and other regulatory authorities; our ability identify and enter into future license agreements and collaborations; our ability to continue to rely on our CDMOs ar CROs for our manufacturing and research needs; regulatory developments in the United States and foreign countries; or ability to attract and retain key scientific and management personnel; the scope of protection we are able to establis maintain and enforce for intellectual property rights covering FHD-286, our future products and our Gene Traffic Contr Platform; and our use of proceeds from capital-raising transactions, estimates of our expenses, capital requirements, ar needs for additional financing. Any forward-looking statements represent the Company's views only as of today and shou not be relied upon as representing its views as of any subsequent date. The Company explicitly disclaims any obligation update any forward-looking statements. The Company's business is subject to substantial risks and uncertainties.

FIRST-IN-CLASS PRECISION MEDICINES TARGETING MAJOR UNMET NEEDS IN CANCER



LEADER IN NEW AREA OF CANCER BIOLOGY

Foghorn is a **leader in** targeting chromatin biology, which has unique potential to address underlying dependencies of many genetically defined cancers

Broad pipeline of over 15 programs across a range of targets and modalities



LARGE MARKET POTENTIAL

Chromatin biology is implicated in up to **50% of tumors**, potentially impacting ~2.5 million patients

Foghorn's current pipeline potentially addresses **more than 500,000** of these patients



WELL-FUNDED

\$316.0 million in cash and equivalents (as of 03/31/2023) Provides runway into

H2'25



SIGNIFICANT VALUE DRIVERS IN 2023

AML combination study with FHD-286 expected to initiate Q3'23

Selective BRM program on track to transition to Loxo@Lilly in H2'23



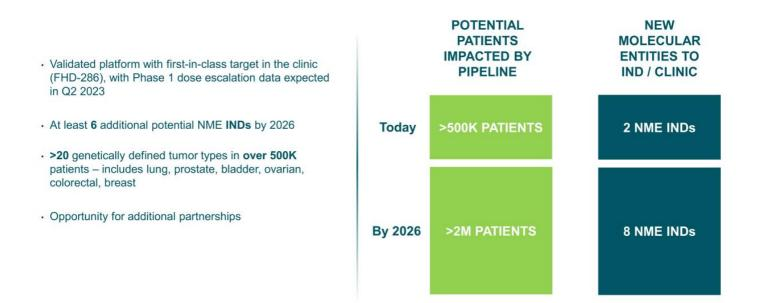
COLLABORATION WITH MAJOR ONCOLOGY PLAY

Strategic collaboration (Loxo Oncology at Lilly; million upfront; 50/50 (economic split on two le programs

Merck collaboration to c single specified transcrip factor target; **\$15 milli upfront** and up to **\$410 m** in milestones

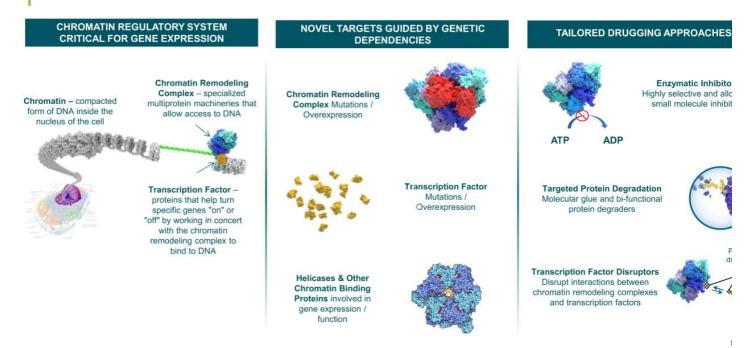
FOGHORN: SIGNIFICANT VALUE CREATION OPPORTUNITIES

Potential Impact in >500K Patients Across More Than 20 Tumor Types with 6 Potential New INDs by 2026



UNIQUE INSIGHTS INTO CHROMATIN BIOLOGY

Untapped Area for Novel Targets and Therapeutics



FOGHORN'S VALIDATED GENE TRAFFIC CONTROL® PLATFORM

Integrated, Scalable, Efficient - Repeatable Paradigm



UNIQUE TARGETS

Deep Mechanistic Understanding of the Chromatin Regulatory System

What to Drug:

Identify disease dependencies



SPECIALIZED APPROACH

Biochemistry, Biophysics and Assays of Large Complexes and Proteins

Where to Drug:

Engineer selectivity via unique assays and protein capabilities



SELECTIVE THERAPEUTICS

Small Molecule and Degrader Platform

How to Drug:

Biology first - small molecule modality agnostic

Enzymatic Inhibitors Targeted Protein Degraders Transcriptic Factor Disruptors

1

BROAD PIPELINE ACROSS A RANGE OF TARGETS AND MODALITIES

Precision Oncology / Breadth and Depth / Over 15 Programs

Modality	Program	Discovery		Phase 1	Phase 2	Phase 3	Commercial Rights	Patient Populatio
	FHD-286 (BRG1/BRM)	AML Combination Study			L.	÷	FCGHORN	Over 27,000
Enzyme Inhibitors	Selective BRM	BRG1 Mutated Cancers, e.g., NSCLC & Bladder					LOXO FUERAPEUTICS	Over 100,000
	FHD-286 (BRG1/BRM) [#]	Uveal Melanoma					FCGHORN' THERAPEUTICS	
	Selective BRM	BRG1 Mutated Cancers, e.g., NSCLC & Bladder						Over 100,000
	Selective ARID1B	ARID1A Mutated Cancers, e.g., Ovarian, Endometrial & Colorectal					FOGHORN	Over 175,000
Protein Degraders	Selective CBP	EP300 Mutated Cancers, e.g., Prostate, Bladder, Colorectal, Breast					FCGHORN	Over 100,000
	Selective EP300	CBP Mutated & Subsets of EP300 Dependent Cancers					FOGHORN	Over 100,000
	FHD-609 (BRD9)^	Synovial Sarcoma & SMARCB1-Loss Tumors					FCGHORN	
Transcription Factor	Undisclosed	Undisclosed					FOGHORN'	
Disruptors	Undisclosed	Undisclosed					CO MERCK	
Partnered Program	Undisclosed	Undisclosed					LOXO FOGHORN	
3 Discovery Programs	Undisclosed	3 Undisclosed Programs					LOXO FOGHORN	
		* Pe	er year incidence in	the U.S., E	U5, Japan ^ C	n partial clinica	I hold [#] Not advancing indep	endently

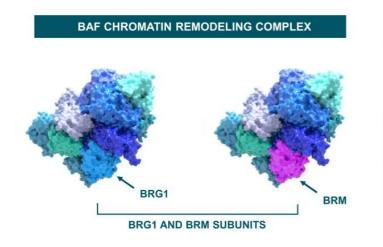
Inhibition of the BRG1 and BRM Subunits of the BAF Complex

PHASE 1 COMBINATION STUDY FOR AML

FHD-286 Is a Potent, Selective, Allosteric, Small Molecule Inhibitor of the BRG1 and BRM Subunits of the BAF Complex

FCGH

TARGETING BAF DEPENDENCY IN CANCER



- BRM / BRG1 is the engine (ATPase) of the BAF chromatin remodeling complex
- Dependency on BRM / BRG1 is wellestablished with multiple tumor types, including uveal melanoma, AML / MDS, NSCLC and prostate
- Foghorn's lead asset targeting BRM / BRG1, FHD-286, is a potent, selective, allosteric, small molecule inhibitor of the BRG1 and BRM subunits of the BAF complex
- Phase 1 in combination with decitabine or low dose cytarabine for AML initiating in Q3'2023

FHD-286: FIRST-IN-CLASS BROAD-BASED DIFFERENTIATION AGENT WITH SIGNIFICANT COMBINATION POTENTIAL IN AML

SIGNIFICANT OPPORTUNITY

~27,000 drug treated relapsed and/or refractory (R/R) AML patients in G7, with significant unmet need

No broad differentiation agent approved in AML

Significant opportunity for FHD-286

PRE-CLINICAL AND CLINICAL DATA DEMONSTRATES BROAD-BASED DIFFERENTIATION

First-in-class mechanism

Differentiation observed in heavily pretreated patients, regardless of mutational status

Peripheral blood and bone marrow blast reductions leading to absolute neutrophil count (ANC) recoveries in a subset of patients

Strong combination potential observed in pre-clinical models with multiple agents

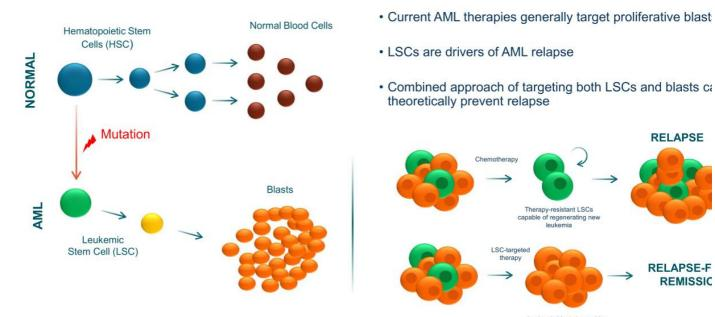
INITIATING PHASE 1 COMBINATIO STUDY

Phase 1 in combination with decitabine low dose cytarabine starting in Q3'2023

Focusing on first-line R/R AML patients

1(

FHD-286 HAS THE POTENTIAL TO DIFFERENTIATE LEUKEMIC STEM CELLS WHICH ARE DRIVERS OF RELAPSE IN AML



Leukemic blasts incapable of repopulating bone marrow

1

FHD-286 PHASE 1 MONOTHERAPY DOSE ESCALATION OVERVIEW

1

DESIGN	PATIENTS
 Oral daily dosing of FHD-286 as monotherapy R/R AML and R/R MDS patients who exhausted all treatment options 	 40 patients enrolled: 36 R/R AML and 4 R/R MDS 67.5% had 3+ prior lines
Doses tested: 2.5mg, 5.0mg, 7.5mg, 10.0mg once daily	 Majority with abnormal karyotype (82.5%) and poor genetic risk factors (65% with adverse genetic status) Broad range of mutations
STUDY OB.	IECTIVES
Safety and tolerability, MTD and/or RP2D	

Pharmacokinetics and pharmacodynamics, clinical activity, biomarker analysis

FHD-286 PHASE 1 DOSE ESCALATION SAFETY SUMMARY

Overall, adverse event profile consistent with a highly relapsed and/or refractory AML population

MOST COMMON TRAES

 Dry mouth, increased blood bilirubin, increased ALT, rash

MOST COMMON ≥ GRADE 3 TRAES

 Increased blood bilirubin, hypocalcemia, DS, stomatitis, increased ALT

EXPERT ADJUDICATION COMMITTEE ASSESSMENT OF DIFFERENTIATION SYNDROME

- · Number of subjects with DS
 - 1 R/R AML subject adjudicated as having definitive DS; this subject also had 2 events of Investigator-reported DS
 - 5 R/R AML subjects adjudicated as indeterminate for DS; 2 of these 5 subjects had at least one event of Investigatorreported DS
- · Range of Initial Onset: 4 to 42 days

· Potential DS Symptom include:

 Pleural effusion, pericardial effusion, volume overload, weight gain, elevate WBC counts, hypotension, ground glass opacities and/or pulmonary infiltrates on imaging without documentation of positive cultures, hypoxia, pyrexia, and/or multi-organ involvement (lung, heart, and/or kidneys)

1:

PERIPHERAL BLOOD AND BONE MARROW BLAST COUNT REDUCTION LEADING TO ANC RECOVERY IN A SUBSET OF PATIENTS

Diagnosis	Dose Level	Mutations	Cytogenetic Risk	Cycles on Study	ANC Recovery	Peripheral Starting Blast %	Peripheral Min Blast %	Peripheral Blast % Change	BMA Starting Blast %	BMA Min Blast %	BMA Blast % Change
	10					15		(100)	40	6	(05)
AML	10mg		Adverse	2.2	YES	15	0	(100)	40	6	(85)
AML		DNMT3A, U2AF1, DDX41, CUX1, TP53	Adverse	0.5	N	20	0	(100)	13	2	(85)
AML		NRAS, SF3B1	Intermediate	7.3	N	2	0	(100)	12	5	(58)
AML	10mg	NRAS, BRCA1, MEN1, CDKN1Ap	Adverse	0.3	N	80	11	(86)	52	-	-
AML	10mg	D17Z1, TP53	Intermediate	0.6	N	9	1	(89)	9		-
AML	10mg	GATA2, ETV6, KDR	Intermediate	1.4	N	2	2	0	5		-
AML	7.5mg	RUNX1, KRAS, ASXL1, JAK2, TET2, EZH2, ETNK1	Intermediate	2.9	N	83	1	(99)	83	2	(98)
AML	7.5mg	ASXL1, TP53, U2AF1	Adverse	1.3	N	-	5	-	36	14	(61)
AML	7.5mg	KMT2A rearrangement	Adverse	2.8	YES	97	5	(95)	89	48	(46)
AML	7.5mg	N/A	Adverse	4.1	YES	28	4	(86)	25	15	(40)
* MDS	-	DNMT3A, TP53	Adverse	1.4	N	14	0		8	5	(38)
AML	7.5mg	DNMT3A, KRAS, NRAS	Adverse	1.8	N	32	2	(94)	47	49	4
AML	7.5mg	CBFB (locus at 16q22)	Favorable	1.7	YES	32	0	(100)	27	29	7
AML	7.5mg	N/A	Adverse	0.1	N	35	19	(46)	72	-	-
AML	7.5mg	ASXL1, BCOR, FLT3ITD, NF1, CBL, H1-B, NFE2	Adverse	0.7	N	8	7	(13)	25	æ	-
AML	7.5mg	N/A	-	0.5	N	0	0	0	8	-	-
AML	7.5mg	NRAS, ASXL2, SRSF2	Adverse	0.1	N	93	-	-	17	-	-
AML	-	ASXL1, DNMT3A, TET2, TP53	Adverse	0.5	N	-	4	-	-	-	-
AML	-	FLT3ITD	Favorable	0.8	N	0	39		12	12	12

* MDS Patient

PERIPHERAL BLOOD AND BONE MARROW BLAST COUNT REDUCTION LEADING TO ANC RECOVERY IN A SUBSET OF PATIENTS

Diagnosis	Dose Level	Mutations	Cytogenetic Risk	Cycles on Study	ANC Recovery	Peripheral Starting Blast %	Peripheral Min Blast %	Peripheral Blast % Change	BMA Starting Blast %	BMA Min Blast %	BMA Blast % Change
AML	5mg	RUNX1, NRAS, ASLX1	Adverse	3.1	YES	29	0	(100)	35	12	(66)
AML	5mg	N/A	Adverse	8.0	N	-	2	-	11	7	(36)
AML	5mg	N/A	Adverse	1.8	YES	6	0	(100)	24	16	(33)
AML	5mg	ASXL1, DNMT3A, KRAS, PTPN11, WT1, GRIN2AWT1	Adverse	2.0	N	32	38	19	49	52	6
* MDS	5mg	RUNX1, NRAS, KRAS, SF3B1, ASXL2, CSF3R, GATA2	Adverse	1.0	YES	5	13	160	11	14	27
* MDS	5mg	DNMT3a, TET2	Intermediate	1.9	YES	0	0	0	1	2	100
AML	5mg	TET2, WT1, GATA2, PLCG2, ARHGEF28, BRD4, CDK12, DDX41, KMT20, PARP1, ZRSR2	Intermediate	1.7	YES	9	0	(100)	18	46	156
AML	5mg	KRAS, PTNP11, IRF8, MSH6, RUNX1	-	1.3	N	17	7	(59)	-	80	-
AML	5mg	ТР53	Adverse	0.7	N	41	20	(51)	18	(4)	-
AML	5mg	TP53	Adverse	0.5	N	44	35	(20)	55		-
AML	5mg	PPM1D, TP53	Adverse	0.5	N	15	12	(20)	18	140	140
AML	5mg	KRAS, TET2	Adverse	0.6	N	37	32	(14)	56	-	-
* MDS	5mg	ASXL1, DNMT3A, IDH1, SRSF2, SF3B1, TET2	-	0.4	N	0	0	0	0	121	140
AML	5mg	N/A	Adverse	0.5	N	10	11	13	-	-	-
AML	5mg	ASXL1, NRAS, EP300, STAG2, RUNX1, TET2	Adverse	0.1	N	25	32	25	11	343	
AML	5mg	CEBPA, KMT2C, NCOR1, CBL	-	0.3	N	48	75	56	64		-
AML	2.5mg	NRAS, WT1	Adverse	1.4	N	36	62	72	45	74	64
AML	2.5mg	BCR/ABL, PMLRARA, RUNX1, TET2	-	2.4	N	68	28	(59)	30	-	-
AML	2.5mg	N/A	Adverse	0.8	N	7	0	(100)	22	-	-
AML	2.5mg	DNMT3A, KRAS, TP53	Adverse	0.8	N	28	40	46	45	121	-
AML	2.5mg	DNMT3A, TP53	Adverse	1.0	N	4	-		25	-	

* MDS Patient

PATIENT 5: 25-YEAR-OLD WITH AML OBSERVED MEANINGFUL CLINICAL BENEFIT

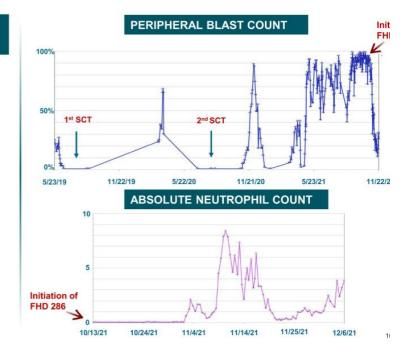
25-YEAR-OLD MALE WITH TREATMENT-RELATED AML WITH A KMT2A REARRANGEMENT

· Prior AML Treatment:

 Progressive disease with CNS Leukemia: 7 lines prior treatment and 2 bone marrow transplants

Prior Non-AML Treatment:

- Ewing's sarcoma: Treated with Chemo/RT/Surgery (VCR, doxo, cyclophos, ifos, etoposide)
- Initiation of FHD-286 at 7.5 MG Dose:
 - Drop in peripheral blast, 97% to 5%
 - Bone marrow reduction from 89% to 48%, with ANC recovery



PATIENT 7: 47-YEAR-OLD WITH SECONDARY AML SHOWED CLEAR SIGNS OF DIFFERENTIATION

47-YEAR-OLD MALE WITH SAML WITH AN ABNORMAL KARYOTYPE (DEL (7Q), INV (3), DER (7;12), -8, ADD(1))

Prior AML Treatment:

Progressive disease: 4 lines prior treatment and 2 bone marrow transplants

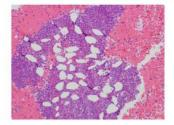
· Prior non-AML treatment:

• MDS with inv(3) and der(7;12) and ASXL1 mut. Received AZA x 4.

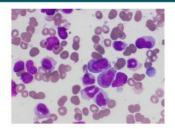
· Initiation of FHD-286 at 10 MG Dose

 Bone marrow blast from 40% to 6% with clear evidence of differentiation with persistence of cytogenetics abnormalities. ANC recovery.

BONE BLAST REDUCTION FROM 40% TO 6%



BONE MARROW ASPIRATE DEMONSTRATING CLEAR EVIDENCE OF DIFFERENTIATION



FHD-286 DEMONSTRATED DIFFERENTIATION ACROSS A BROAD RANGE OF GENETIC BACKGROUNDS

Dose Level	Mutations	Cytogenetics Risk	Starting CD11b%	Max CD11b%	CD11b+ Fold Change	Starting CD34%	Min CD34%	CD34+ % Decrease
			_					10000
10mg	N/A	Adverse	7	62	9.2x	94	27	(71%)
7.5mg	CBFB (locus at 16q22)		2	94	59.4x	70	2	(97%)
7.5mg	KMT2A rearrangement	Adverse	3	58	21.4x	85	9	(90%)
7.5mg	RUNX1, KRAS, ASXL1, JAK2, TET2, EZH2, ETNK	Adverse	5	73	15x	95	18	(81%)
7.5mg	N/A	Adverse	8	52	6.3x	94	33	(65%)
7.5mg	ASXL1, TP53, U2AF1	Adverse	19	63	3.3x	92	51	(45%)
5mg	RUNX1, NRAS, KRAS, SF3B1, ASXL2, CSF3R, GATA2	Adverse	3	74	29x	94	19	(80%)
5mg	RUNX1, NRAS, ASLX1	Adverse	4	97	22.8x	98	7	(93%)
5mg	N/A	Adverse	6	79	13x	93	11	(88%)
5mg	TET2, WT1 GATA2 PLCG2 ARHGEF28, BRD4, CDK12, DDX41, KMT20, PARP1, ZRSR2		3	24	8.1x	86	62	(27%)
5mg	N/A	Adverse	4	28	6.5x	93	66	(29%)
5mg	DNMT3a, TET2		21	88	4.1x	30	4	(88%)
NOTICE .								
2.5mg	NRAS, WT1	Adverse	3	13	4.8x	93	89	(4%)

CD11b (marker of differentiation) increases

CD34 (leuken cell marker) decreases

11

7

CLINICAL PATIENT SAMPLES SHOW LOSS OF LEUKEMIC STEM CELL IDENTITY AND TRANSFORMATION TO DIFFERENTIATED MARROW

- Single-cell RNA-seq of patient bone marrow aspirates show that marrow is heavily infiltrated with leukemic stem cell-like blasts at screening
- On treatment aspirates demonstrate that the bone marrow has lost leukemic stem cell phenotype and shifted to a more mature phenotype
- These samples recapitulate pre-clinical data of FHD-286's impact on leukemic stem cell potential
- Similar effects observed across 5.0mg, 7.5mg and 10.0mg dose levels

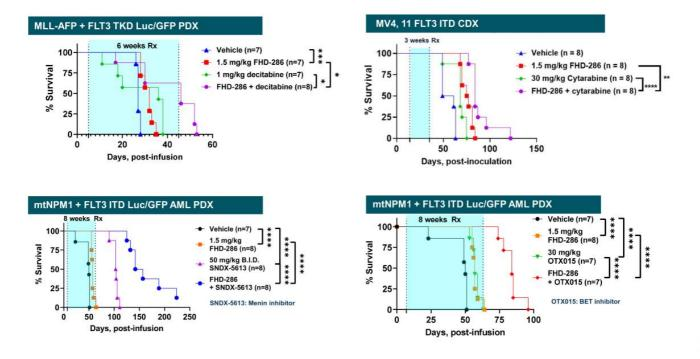
PATIENT BONE MARROW SHIFTS FROM LEUKEMIC STEM CELL-LIKE TO DIFFERENTIATED PHENOTYPE DURING FHD-286 THERAPY

BIT Screening On Tx DIFFERENTIATED MYELOID GENE SIGNATURE

11

SINGLE CELL RNA-SEQ OF PATIENT BONE MARROW AFTER ONE CYCLE AT 5.0M

PRE-CLINICAL DATA DEMONSTRATE BROAD SINGLE AGENT AML ACTIVITY WITH SIGNIFICANT POTENTIAL FOR COMBINATION



FHD-286 PHASE 1 COMBINATION STUDY OVERVIEW

Plans to commence in Q3'2023

DESIGN

- Standard 3+3 dose escalation design
- Oral daily dosing of FHD-286 in combination with either fixed dose decitabine or fixed dose cytarabine
- · R/R AML patients
 - Allows for first-line relapsed and/or refractory AML patients

DS MANAGEMENT

- Combination of FHD-286 with decitabine or cytarabine may mitigate the risk for differentiation syndrome given the cytoreductive properties of these agents
- · Adjudication committee
- · Enhanced monitoring and guidelines

STUDY OBJECTIVES

* Safety, tolerability and efficacy of the combination regimens

* Pharmacokinetics and pharmacodynamics, biomarker analysis

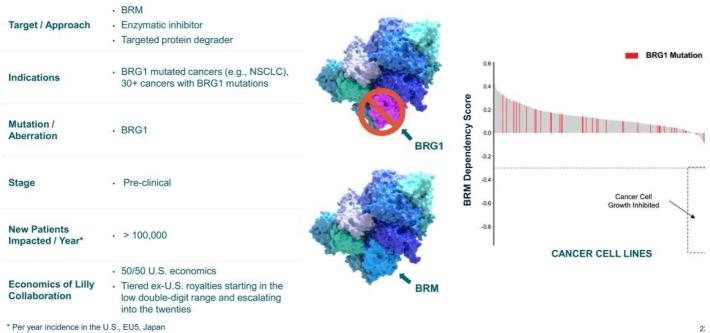
SELECTIVE BRM MODULATORS FOR BRG1 MUTATED CANCERS

Enzymatic Inhibitor and Protein Degrader Programs Targeting BRG1 Mutated Cancers (e.g., NSCLC), 30+ Cancers with BRG1 Mutations

FCGH

BRG1 MUTATIONS CREATE A GENETIC DEPENDENCY ON BRM

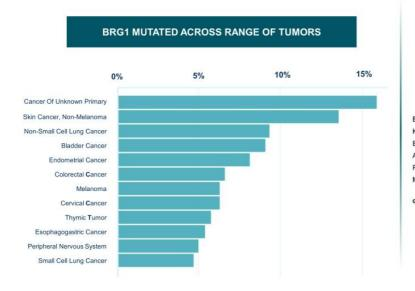
Selective BRM Modulators Overview



* Per year incidence in the U.S., EU5, Japan

BRG1 MUTATED IN ~5% OF ALL TUMORS

Broad Addressable Patient Population



	BR		1.1.1	OVERLAP WITH	OTHER MU	TATIO	NS	
RG1	10%	-						
	10% 29%		-		_			
RAS			-			_		_
RAS GFR	29%		-	•	_			_
RG1 RAS GFR LK ET	29% 26%		-		-	• •	×.	-

1

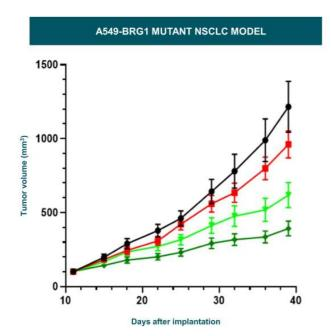
1

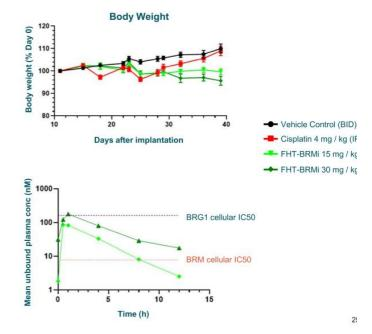
1

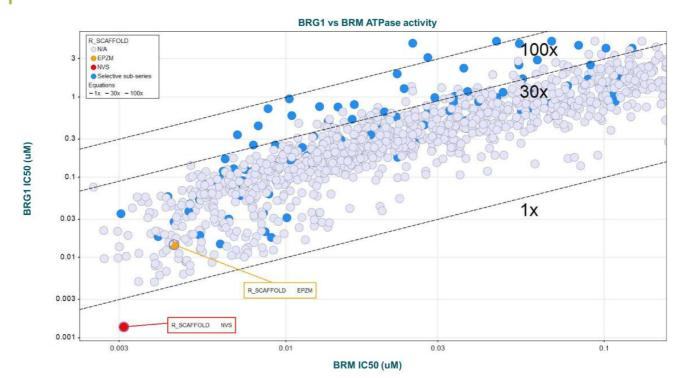
Inframe Mutation (putative driver) 📱 Inframe Mutation (unknown significance) 📲 Missense Mutation (putative driver) Missense Mutation (unknown significance) Fusion Amplification Deep Deletion No alterations

BRM SELECTIVE INHIBITOR IN VIVO EFFICACY

Demonstrates PK / PD and In Vivo Efficacy in a BRG1 Mutant Lung CDX Model



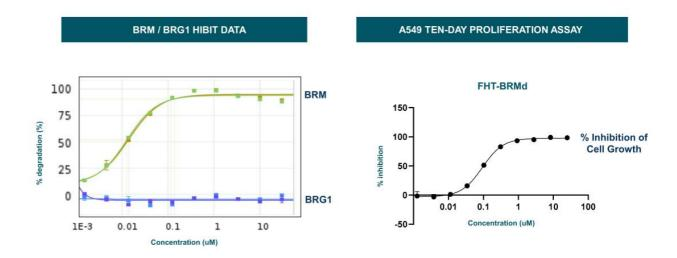




ENZYMATIC SELECTIVITY APPROACHING 200X ACHIEVED

ADVANCING BRM SELECTIVE DEGRADERS

Achieving Complete BRM Degradation



DEGRADERS CAUSE TIME- AND DOSE-DEPENDENT BRM DEGRADATION, ANTIPROLIFERATIVE EFFECTS IN A549 BRG1 MUTANT NSCLC LUNG MODEL

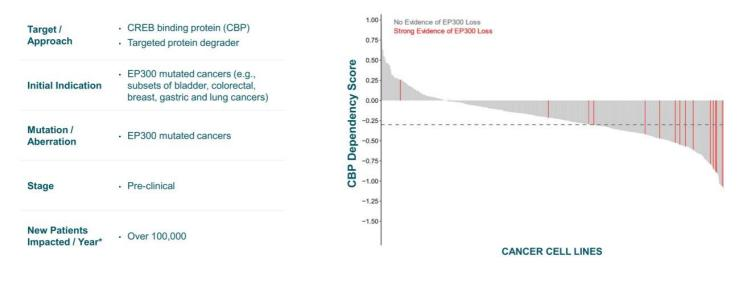
SELECTIVE CBP PROTEIN DEGRADER FOR EP300 MUTATED CANCERS

FCGH

Implicated in Subsets of Cancers Including Bladder, Colorectal, Breast, Gastric and Lung

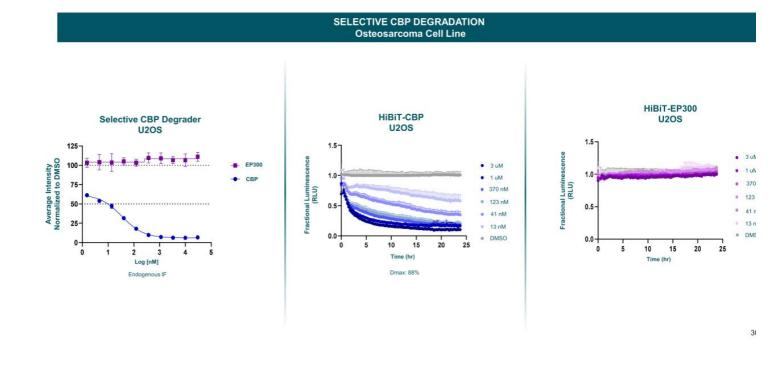
ADVANCING HIGHLY SELECTIVE CBP PROTEIN DEGRADER FOR EP300 MUTATED CANCERS

Selective CBP Protein Degrader Overview

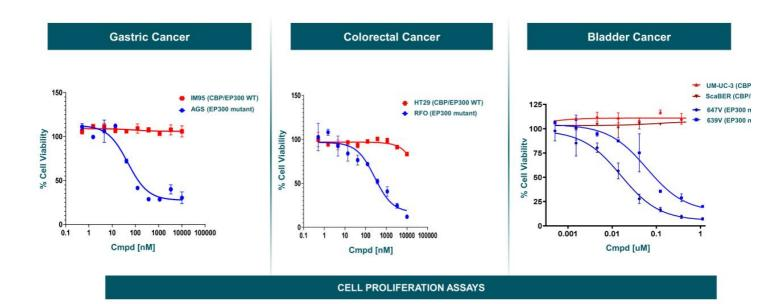


* Per year incidence in the U.S., EU5, Japan

ADVANCEMENT OF HIGHLY SELECTIVE CBP DEGRADERS



HIGHLY SELECTIVE DEGRADER OF CBP DEMONSTRTES CBP-DEPENDENT CELL KILLING ACROSS MULTIPLE CANCERS



3

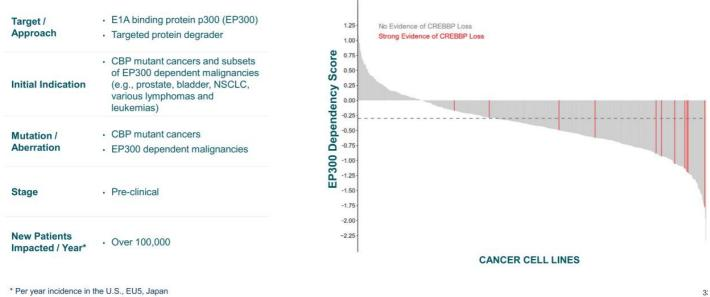
SELECTIVE EP300 PROTEIN DEGRADER FOR CBP MUTANT CANCERS & EP300 DEPENDENT MALIGNANCIES

FCGH

Implicated in CBP Mutated Cancers and Subsets of EP300 Dependent Malignancies (e.g., Bladder, NSCLC, Various Lymphomas and Leukemias)

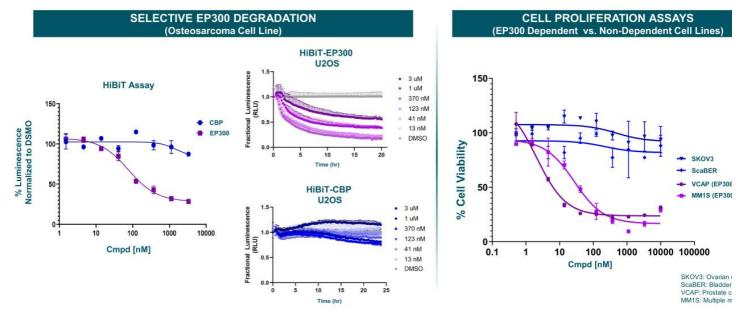
ADVANCING HIGHLY SELECTIVE EP300 PROTEIN DEGRADER FOR CBP MUTANT CANCERS & EP300 DEPENDENT MALIGNANCIES

Selective EP300 Protein Degrader Overview



* Per year incidence in the U.S., EU5, Japan

ADVANCEMENT OF HIGHLY SELECTIVE EP300 DEGRADERS



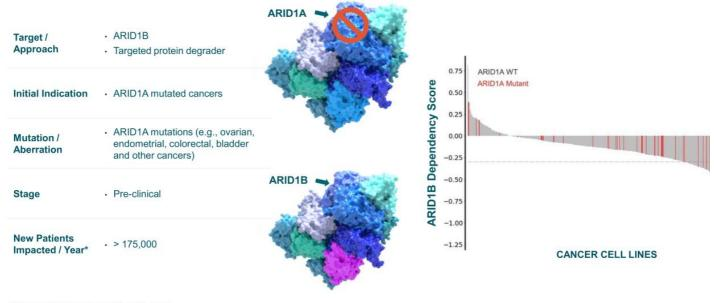
SELECTIVE ARID1B PROTEIN DEGRADER FOR ARID1A MUTATED CANCERS

Protein Degrader Targeting ARID1A Mutated Cancers, the Most Mutated Subunit in the BAF Complex (e.g., Ovarian, Endometrial, Colorectal, Bladder and Other Cancers)

FCGH

ARID1A: MOST MUTATED SUBUNIT IN BAF COMPLEX – CREATES DEPENDENCY ON ARID1B

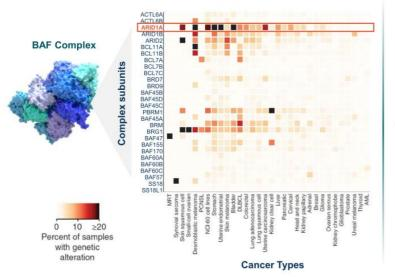
Selective ARID1B Protein Degrader Overview

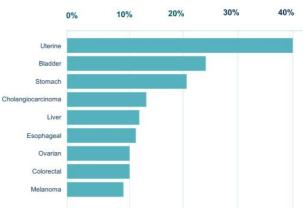


* Per year incidence in the U.S., EU5, Japan

ARID1A MUTATED CANCERS: SIGNIFICANT OPPORTUNITY

ARID1A Mutated Across Range of Tumors





~5% of all solid tumors harbor ARID1A mutations

Hodges et al. 2017

TARGETING ARID1A MUTATED CANCERS: ARID1B PROTEIN DEGRADER

Advantaged by Gene Traffic Control Platform and Protein Degrader Capabilities

GENE TRAFFIC CONTROL PLATFORM

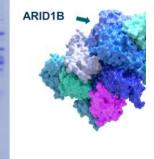
PROTEIN DEGRADER CAPABILITIES

- Platform produces BAF complexes and subcomplexes containing either ARID1A or ARID1B at scale
- Utilize protein degrader toolbox to create
- ARID1B hetero-bifunctional degraders
- Enables proprietary screens against ARID1B

PROGRAM STATUS

- · Validated selective chemical binders of ARID1B
- · In process of expanding binders into novel selective protein degraders
- · Assessing outcomes of ARID1B degradation and impact on BAF complex formation

Highly purified ARID1B BAF complex



TRANSCRIPTION FACTORS

A NOVEL APPROACH



A NEW APPROACH TO DRUGGING TRANSCRIPTION FACTORS

Enabled by Proprietary Ability to Purify and Synthesize Chromatin Regulatory System Components

TFS ARE COMPELLING DRUG TARGETS...

- · Highly involved in gene expression
- · Implicated in range of cancers and other diseases

...BUT HISTORICALLY DIFFICULT TO TARGET

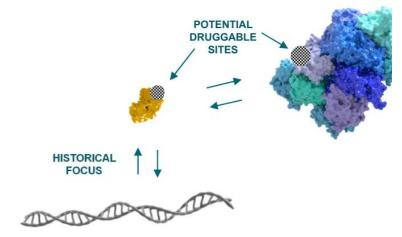
Featureless surface: no druggable binding pocket
Tight interactions with DNA: undruggable affinities

FOGHORN HAS A NEW APPROACH FOCUSING ON INTERACTION WITH BAF

- Druggable binding pockets
- Druggable affinities


FOGHORN'S FOCUS

4(




TRANSCRIPTION FACTORS BIND TO BAF DIRECTLY WITH HIGH **DEGREE OF SPECIFICITY**

Unique Insights into Where and How Transcription Factors Bind



MAPPING THE TF-BAF INTERACTION



PULL-DOWN ASSAYS

Foghorn's collection of BAF sub-complexes and domains

BIOPHYSICAL AUC / SPR / ITC

6.2

BIOCHEMICAL TR-FRET / FP

VALIDATING THE TF-BAF INTERACTION

STRUCTUR Crystal / NMF

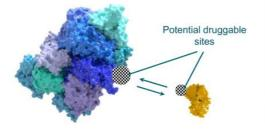




HIGHLY SCALABLE APPROACH TO ADDRESS SIGNIFICANT UNMET MEDICAL NEED DRIVES MERCK COLLABORATION

Potential to Drug > 100 TFs Associated with BAF

TRANSCRIPTION FACTOR DISRUPTORS



- · >100 TFs estimated associated with BAF
- · Foghorn pursuing multiple TFs in parallel
- Approach highly scalable and potential broad application other chromatin remodeling complexes and other diseases



- · Merck collaboration to drug single specified transcription factor target
- \$15 million upfront; up to \$410 million in research, development, regulatory and sales-based milestones
- · Up to low double-digit royalties on product sales

BROAD PIPELINE ACROSS A RANGE OF TARGETS AND MODALITIES

Precision Oncology / Breadth and Depth / Over 15 Programs

Modality	Program	Discovery	Phase 1	Phase 2	Phase 3	Commercial Rights	Patient Populatio
	FHD-286 (BRG1/BRM)	AML Combination Study		15		FCGHORN	Over 27,000
Enzyme Inhibitors	Selective BRM	BRG1 Mutated Cancers, e.g. , NSCLC & Bladder				LOXO FCGHORN	Over 100,000
	FHD-286 (BRG1/BRM) [#]	Uvieal Melanoma				FCGHORN	
	Selective BRM	BRG1 Mutated Cancers, e.g., NSCLC & Bladder					Over 100,000
Protein Degraders	Selective ARID1B	ARID1A Mutated Cancers, e.g., Ovarian, Endometrial & Colorectal				FUCHORN	Over 175,000
	Selective CBP	EP300 Mutated Cancers, e.g., Prostate, Bladder, Colorectal, Breast				FOGHORN	Over 100,000
	Selective EP300	CBP Mutated & Subsets of EP300 Dependent Cancers				FOGHORN	Over 100,000
	FHD-609 (BRD9)^	Synovial Sarcoma & SMARCB1-Losa Tumors				FOGHORN	
Transcription Factor	Undisclosed	Undisclosed				FOGHORN	
Disruptors	Undisclosed	Undisclosed				S MERCK	
Partnered Program	Undisclosed	Undisclosed				LOXO FOGHORN	
3 Discovery Programs	Undisclosed	3 Undisclosed Programs				LOXO FOGHORN	
		* Per ye	ar incidence in the U.S., E	U5, Japan ^ (On partial clinica	I hold [#] Not advancing indep	endently

FIRST-IN-CLASS PRECISION MEDICINES TARGETING MAJOR UNMET NEEDS IN CANCER



LEADER IN NEW AREA OF CANCER BIOLOGY

Foghorn is a **leader in** targeting chromatin biology, which has unique potential to address underlying dependencies of many genetically defined cancers

Broad pipeline of over 15 programs across a range of targets and modalities



LARGE MARKET POTENTIAL

Chromatin biology is implicated in up to **50% of tumors**, potentially impacting ~2.5 million patients

Foghorn's current pipeline potentially addresses **more than 500,000** of these patients



WELL-FUNDED

\$316.0 million in cash and equivalents (as of 03/31/2023) Provides runway into

H2'25



SIGNIFICANT VALUE DRIVERS IN 2023

AML combination study with FHD-286 expected to initiate Q3'23

Selective BRM program on track to transition to Loxo@Lilly in H2'23



COLLABORATION WITH MAJOR ONCOLOGY PLAY

Strategic collaboration (Loxo Oncology at Lilly; million upfront; 50/50 (economic split on two le programs

Merck collaboration to c single specified transcrip factor target; **\$15 milli upfront** and up to **\$410 m** in milestones

4

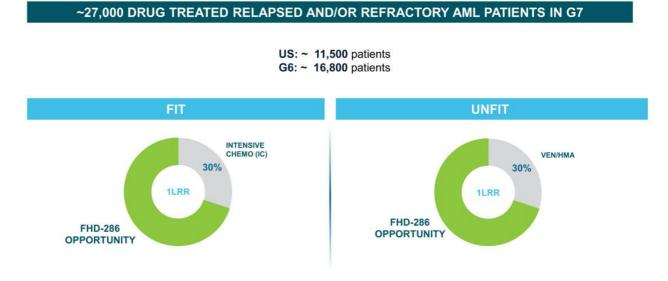


FHD-286 PHASE 1 COMBINATION STUDY FOR AML

FHD-286 is a Potent, Selective, Allosteric, Small Molecule Inhibitor of the BRG1 and BRM Subunits of the BAF Complex



SIGNIFICANT UNMET NEED REMAINS IN R/R AML REGARDLESS OF GENOMIC ALTERATIONS



Epidemiology: DRG 2022 AML Report; Market Shares: Cerner Enviza CancerMPact Treatment Architecture, August 2022

47

PHASE 1 MONOTHERAPY DOSE ESCALATION PATIENT CHARACTERISTI

Highly Relapsed and Refractory, Abnormal Karyotype, and Poor Genetic Risk Factors

		2.5 mg QD N=5	5 mg QD N=16	7.5 mg QD N=13	10 mg QD N=6	Total N=40
Age (years)						
	Median (min, max)	73.0 (61, 84)	67.5 (43, 80)	66.0 (25, 75)	45.0 (27, 79)	65.5 (25, 84)
ECOG status at baseline, (%)	n					
	0	0	5 (31.3)	5 (38.5)	3 (50.0)	13 (32.5)
	1	4 (80.0)	8 (50.0)	7 (53.8)	3 (50.0)	22 (55.0)
	2	1 (20.0)	3 (18.8)	1 (7.7)	0	5 (12.5)
Type of AML/MDS, n (%)						
	De novo AML	0	8 (50.0)	6 (46.2)	3 (50.0)	17 (42.5)
	Secondary AML	5 (100)	5 (31.3)	6 (46.2)	3 (50.0)	19 (47.5)
	MDS	0	3 (18.8)	1 (7.7)	0	4 (10.0)
Number of prior lines of s	ystemic anti-cancer therap	y for AML/MDS				
	Median (min, max)	3 (1, 5)	3 (1, 6)	4 (1, 7)	3 (1, 5)	3 (1, 7)
Risk stratification by gene	etics at screening, n (%)					
	Favorable	0	0	2 (15.4)	0	2 (5.0)
	Intermediate	0	1 (6.3)	0	3 (50.0)	4 (10.0)
	Adverse	4 (80.0)	10 (62.5)	9 (69.2)	3 (50.0)	26 (65.0)
	Unknown/missing	0 / 1 (20.0)	5 (31.3) / 0	2 (15.4) / 0	0/0	7 (17.5) /1 (2.5

AML=acute myeloid leukemia; ECOG=Eastern Cooperative Oncology Group; Max=maximum; MDS=myelodysplastic syndrome; Min=minimum; MPD=myeloproliferative disease; QD=once daily.

PHASE 1 MONOTHERAPY DOSE ESCALATION SAFETY SUMMARY

Any Grade Treatment-Related Adverse Events Occurring in >10% of Subjects

	2.5 mg QD N=5	5 mg QD N=16	7.5 mg QD N=13	10 mg QD N=6	Total N=40
Any grade TRAE	5 (100)	15 (93.8)	10 (76.9)	4 (66.7)	34 (85.0)
Dry mouth	0	8 (50.0)	3 (23.1)	0	11 (27.5)
Increased blood bilirubin	0	4 (25.0)	3 (23.1)	2 (33.3)	9 (22.5)
ALT increased	1 (20.0)	4 (25.0)	2 (15.4)	1 (16.7)	8 (20.0)
Rash	1 (20.0)	4 (25.0)	1 (7.7)	2 (33.3)	8 (20.0)
Diarrhea	0	4 (25.0)	2 (15.4)	1 (16.7)	7 (17.5)
Nausea/vomiting	0	5 (31.3)	0	2 (33.3)	7 (17.5)
Fatigue	1 (20.0)	5 (31.3)	0	1 (16.7)	7 (17.5)
Dysgeusia	0	4 (25.0)	0	2 (33.3)	6 (15.0)
Decreased appetite	1 (20.0)	3 (18.8)	0	1 (16.7)	5 (12.5)
AST increased	0	4 (25.0)	1 (7.7)	0	5 (12.5)
Hypocalcemia	2 (40.0)	1 (6.3)	0	1 (16.7)	4 (10.0)
Differentiation syndrome	1 (20.0)	1 (6.3)	2 (15.4)	0	4 (10.0)
Mucosal inflammation	1 (20.0)	1 (6.3)	2 (15.4)	0	4 (10.0)
Peripheral edema	1 (20.0)	2 (12.5)	1 (7.7)	0	4 (10.0)

PHASE 1 MONOTHERAPY DOSE ESCALATION SAFETY SUMMARY

Grade 3 or Higher Treatment-Related Adverse Events Occurring in >5% of Subjects

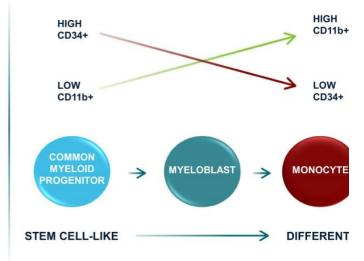
	2.5 mg QD N=5	5 mg QD N=16	7.5 mg QD N=13	10 mg QD N=6	Total N=40
Grade ≥3 TRAEs	1 (20.0)	9 (56.3)	8 (61.5)	2 (33.3)	20 (50.0)
Increased blood bilirubin	0	2 (12.5)	2 (15.4)	1 (16.7)	5 (12.5)
Hypocalcemia	1 (20.0)	1 (6.3)	0	1 (16.7)	3 (7.5)
Differentiation syndrome	0	1 (6.3)	2 (15.4)	0	3 (7.5)
Stomatitis	0	2 (12.5)	1 (7.7)	0	3 (7.5)
ALT increased	0	1 (6.3)	2 (15.4)	0	3 (7.5)
Rash	0	1 (6.3)	1 (7.7)	0	2 (5.0)
Fatigue	0	1 (6.3)	0	1 (16.7)	2 (5.0)
Mucosal Inflammation	0	0	2 (15.4)	0	2 (5.0)
Diarrhea	0	2 (12.5)	0	0	2 (5.0)

FHD-286 SIGNIFICANTLY REDUCES LEUKEMOGENIC POTENTIAL IN IN VIVO TRANSPLANT MODEL

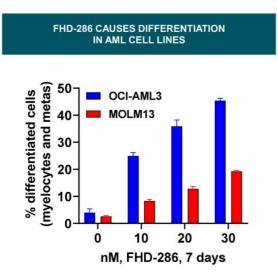
LEUKEMOGENIC POTENTIAL TRANSPLANT MODEL mtNPM1 + FLT3 ITD Luc/GFP AML PDX mtNPM1 + FLT3 ITD Luc/GFP AML PDX mtNPM1 + FLT3 ITD Luc/GFP AML PDX Leukemia burden after re-transplant (post-5 weeks of earlier Rx) 35 VEHICLE E 30 3 weeks post Vehicle (n=4) re-transplant (p< 0.0001) length (0.0104 Vehicle 1.5 mg/kg FHD-286 (n=4) **** Spleen 1.5 MG/KG FHD-286 FHD-286 10 10 15 109 Total Bioluminescent Flux (p/s) 107 108 109 Post 5-weeks of Rx Total Bioluminescent Flux (p/s) (3 weeks post cell re-infusion) Bone marrow from Tumor bearing animals Spleens and bone marrow sacrificed animals treated for 5 weeks and removed and assessed transplanted into new, nonthen sacrificed tumor bearing animals; monitored for relapse 51

INCREASES IN CD11b+ CELLS AND DECREASES IN CD34+ CELLS ARE ASSOCIATED WITH DIFFERENTIATION AGENTS

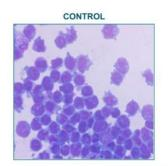
- Mature differentiated cells are functionally specialized and compose the majority of cells in the body
- Cancer cells often revert to a more stem-like state in order to gain self-renewal and resistance phenotypes
- CD34 is a marker of hematopoietic stem cells that can differentiate into CD11b+ mature myeloid cells
- During the differentiation process, CD11b+ cells increase and CD34+ cells decrease

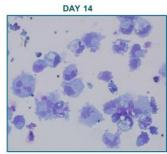


ROBUST DIFFERENTIATION EFFECT OBSERVED IN AML PRE-CLINICAL MODELS



MORPHOLOGIC CHANGES OBSERVED IN PATIENT DERIVED CELL MODELS TREATED WITH FHD-286





SAMPLE (EVI-1 MUT)

53

STRATEGIC PARTNERSHIP

LOXO ONCOLOGY AT LILLY



STRATEGIC COLLABORATION WITH LOXO ONCOLOGY AT LILLY

Foghorn to Lead Discovery and Research Activities



\$380 MILLION UPFRONT

\$300 million cash payment

\$80 million investment in Foghorn common stock at a price of \$20 per share

50/50 U.S. ECONOMICS ON TWO PROGRAMS

50/50 U.S. economic split on BRM-Selective and another undisclosed program

Tiered ex-U.S. royalties starting in the low double-digit range and escalating into the twenties based on revenue levels



THREE UNDISCLOSED DISCOVERY PROGRAMS

Option to participate in a percentage of the U.S. economics

Tiered ex-U.S. royalties from the midsingle digit to low-double digit range

\$1.3 billion in potential milestones



THE CHROMATIN REGULATORY SYSTEM ORCHESTRATES GENE EXPRESSION

FCGH

THE CHROMATIN REGULATORY SYSTEM ORCHESTRATES GENE EXPRESSION

Two Major Components Work in Concert: Chromatin Remodeling Complexes and Transcription Factors



CHROMATIN

Chromatin – compacted form of DNA inside the nucleus of the cell

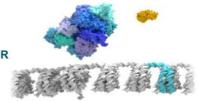
1 | CHROMATIN REMODELING COMPLEX AND TRANSCRIPTION FACTOR

Work together to orchestrate gene expression



3 | NORMAL GENE EXPRESSION

Once chromatin is unpacked, gene expression can occur

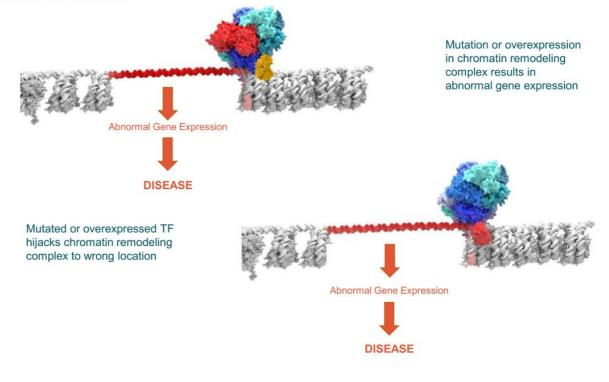


2 | RIGHT GENES

TFs guide chromatin remodeling complexes to the right locations




BREAKDOWNS IN THE CHROMATIN REGULATORY SYSTEM CAN LEAD TO DISEASE



CHROMATIN REGULATORY SYSTEM

Abundance of Targets within the BAF Complex



28 Chromatin Remodeling Complexes and >1,000 TFs

BAF COMPLEX AND ASSOCIATED TRANSCRIPTION FACTORS



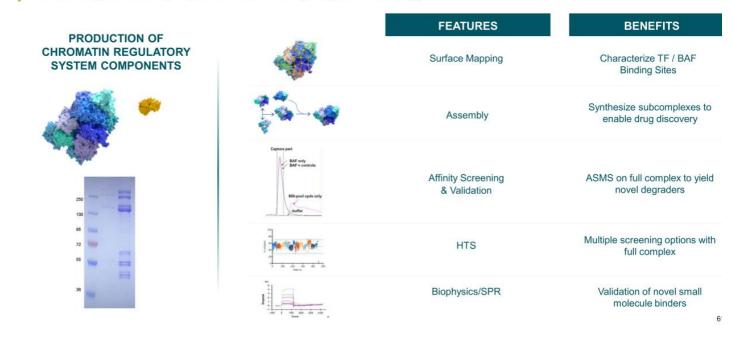
Estimate >100 Transcription Factors Associated with Just the BAF Complex

PLATFORM & DRUGGING CAPABILITIES

FCGH

PLATFORM IS POWERED BY ABILITY TO PRODUCE COMPONENTS AT SCALE

Drives Drug Discovery Pipeline with Cutting Edge Technology



PROTEIN DEGRADER PLATFORM

CURRENT APPROACH

- · A leader in developing heterobifunctional degraders for clinical evaluation in oncology
- · Employing PROTAC and non-CRBN based molecular glue degradation approaches

DEGRADER CHEMICAL TOOLBOX

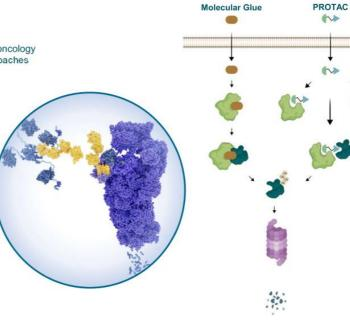
- · Proprietary library of drug-like linkers, E3 ligase binders and potential glues
- · Chemistry to rapidly identify and optimize degraders

ADVANCED MECHANISTIC CHARACTERIZATION

- · Native target turnover understanding
- · Cellular degradation kinetics and rates
- · Structural, biochemical and cellular ternary complex characterization
- · Global proteomics and ubiquitination studies
- · Computational modeling of degraders
- · Degradation efficacy across multiple cell types

OPTIMIZATION OF DEGRADER DRUG PROPERTIES

- · Guidelines for both of oral and IV-administered degraders
- PK / PD, efficacy and safety modeling to optimize dosing and scheduling



6

Leadership Team, Board & Advisors

EXPERTISE ACROSS DRUG DISCOVERY, CLINICAL DEVELOPMENT AND COMMERCIALIZATION

FCGH

PROVEN LEADERSHIP TEAM







SAM AGRESTA, M.D., M.P.H & TM Chief Medical Officer



STEVE BELLON, PH.D.

Chief Scientific Officer



FANNY CAVALIE

Chief Strategy and Business Operations Officer







Chief Legal Officer



ALLAN REINE, M.D. Chief Financial Officer











CARLOS COSTA





JACQUELINE CINICOLA VP, Regulatory Affairs

DANETTE L. DANIELS, PH.D.

DAN DINU

VP. Legal

ANDREW GERMAIN, PH.D. CHONG-HUI GU, PH.D. VP, CMC and QA

KARIN HELLSVIK

MURPHY HENTEMANN, P





NICOLA MAJCHRZAK

VP, Clinical Development Operations

MARINA NELEN, PH.D.

SAURABH SEWAK

BEN STRAIN VP, Investor Relations & Corporate Communications

VP. Chemistry

KEVIN WILSON

6













INDUSTRY-LEADING BOARD OF DIRECTORS AND ADVISORS

BOARD OF DIRECTORS

DOUG COLE, M.D. Flagship Pioneering – Board Chair; Founder

SCOTT BILLER, PH.D. Former CSO and Strategic Advisor, Agios

SIMBA GILL, PH.D. Evelo Biosciences, Partner at Flagship Pioneering

ADRIAN GOTTSCHALK Foghorn President & CEO

ADAM KOPPEL, M.D., PH.D. Bain Capital Life Sciences

THOMAS J. LYNCH, JR., M.D. Fred Hutchinson Cancer Center

MICHAEL MENDELSOHN, M.D. Cardurion Pharmaceuticals

B. LYNNE PARSHALL, ESQ. Senior Strategic Advisor, Ionis Pharmaceuticals

IAN SMITH Exec. Chair of Solid Bio., Former COO of Vertex

SCIENTIFIC & OTHER ADVISORS

CHARLES SAWYERS, M.D. MSKCC, HHMI – SAB Chair

CRAIG PETERSON, PH.D. Professor, UMass Medical School

GERALD CRABTREE, M.D. Stanford, HHMI; Founder

DAVID SCHENKEIN, M.D. General Partner, GV

TONY KOUZARIDES, PH.D. Gurdon Institute – University of Cambridge

CIGALL KADOCH, PH.D. Dana-Farber, Broad, HMS, HHMI; Founder

6

Foghorn Therapeutics Announces Clinical Data from Phase 1 Study of FHD-286 in Metastatic Uveal Melanoma

Clinical data support safety and tolerability profile of FHD-286, a highly potent, selective, allosteric, oral, small molecule inhibitor of BRG1/BRM

- Clinical activity observed in late-line metastatic uveal melanoma includes nine patients with stable disease and one patient with a confirmed partial response

Foghorn does not plan to advance FHD-286 in uveal melanoma

- Foghorn anticipates initiating a FHD-286 combination study in relapsed/refractory AML during the third quarter of 2023

CAMBRIDGE, Mass. -- (GLOBE NEWSWIRE) -- June 28, 2023 -- Foghorn® Therapeutics Inc. (Nasdaq: FHTX), a clinical-stage biotechnology company pioneering a new class of medicines that treat serious disease by correcting abnormal gene expression, today announced data from the Phase 1 dose escalation safety study of FHD-286 in metastatic uveal melanoma (mUM). These data reinforce the safety and tolerability profile of FHD-286. At this time, the company does not plan to advance FHD-286 in uveal melanoma.

"The clinical data further support the safety and tolerability of FHD-286 and build on the previously disclosed AML/MDS data. In the study, nine patients had stable disease and one patient had a durable partial response," said Adrian Gottschalk, President and Chief Executive Officer of Foghorn. "However, Foghorn does not plan to pursue this indication on its own. We plan to initiate dosing the FHD-286 combination study in relapsed/refractory AML during the third quarter of 2023 and continue to invest in our promising pre-clinical programs such as Selective-BRM, CBP, EP300, and ARID1B."

FHD-286 Phase 1 Dose Escalation Study Data in Metastatic Uveal Melanoma

The trial evaluated 73 metastatic uveal melanoma patients who had been treated with a median of two prior therapies across nine different cohorts. The doses evaluated included four continuous daily doses: 2.5mg (n=2), 5.0mg (n=12), 7.5mg (n=17), and 10.0mg (n=9); and five intermittent 1 week on/1 week off dose cohorts: 10.0mg (n=10), 15.0mg (n=9), 17.5mg (n=3), 20.0mg (n=5), and 22.5mg (n=6).

Clinical data seen in the Phase 1 dose escalation study reinforced the safety and tolerability profile of FHD-286. The most common treatment-related adverse events were dysgeusia, fatigue, AST increase, nausea/vomiting, dry mouth, and rash. The most common treatment-related grade 3 events or higher included anemia, asthenia, ALP increase, hypokalemia, muscular weakness, and rash.

Forty-seven of the 73 patients on study had target lesions for evaluation. One patient had a durable partial response and remained on treatment for over 16 months, and nine patients had stable disease. Tumor reductions in target lesions were also observed in eight patients. The clinical activity seen in the study was further supported by reductions in circulating tumor DNA (ctDNA). Preliminary data on immune modulation markers in the tumor microenvironment also support a combination path forward with checkpoint inhibitors.

The Company plans to present the full results at a future scientific meeting.

Foghorn plans to dose the first patient in a Phase 1 study of FHD-286 in combination with decitabine or cytarabine in relapsed and/or refractory AML patients in the third quarter of 2023.

About FHD-286

FHD-286 is a highly potent, selective, allosteric and orally available, small-molecule, enzymatic inhibitor of BRG1 (SMARCA4) and BRM (SMARCA2), two highly similar proteins that are the ATPases, or the catalytic engines of the BAF complex, one of the key regulators within the chromatin regulatory system. In preclinical studies, FHD-286 has shown anti-tumor activity across a broad range of malignancies including both hematologic and solid tumors. FHD-286 is being developed for relapsed and/or refractory AML, and the company plans to commence a Phase 1 study, in combination with decitabine or cytarabine, in the third quarter of 2023.

About Uveal Melanoma

Uveal (intraocular) melanoma is a rare eye cancer that forms from cells that make melanin in the iris, ciliary body, and choroid, and is the most common eye cancer in adults. It is diagnosed in metastasizes in approximately 50% of cases, leading to very poor prognosis. This press release refers to data gathered on an ongoing basis from our open-label Phase 1 trial in FHD-286 for uveal melanoma.

About AML

Adult acute myeloid leukemia (AML) is a cancer of the blood and bone marrow and the most common type of acute leukemia in adults. AML is a diverse disease associated with multiple genetic mutations. It is diagnosed in about 20,000 people every year in the United States.

About Foghorn Therapeutics

Foghorn[®] Therapeutics is discovering and developing a novel class of medicines targeting genetically determined dependencies within the chromatin regulatory system. Through its proprietary scalable Gene Traffic Control[®] platform, Foghorn is systematically studying, identifying and validating potential drug targets within the chromatin regulatory system. The Company is developing multiple product candidates in oncology. Visit our website at <u>www.foghorntx.com</u> for more information on the company, and follow us on <u>Twitter</u> and <u>LinkedIn</u>.

Forward-Looking Statements

This press release contains "forward-looking statements." Forward-looking statements include statements regarding the Company's clinical trials, including its Phase 1 study of FHD-286 in combination with decitabine or cytarabine in relapsed and/or refractory AML patients, product candidates and research efforts and other statements identified by words such as "could," "may," "might," "will," "likely," "anticipates," "intends," "plans," "seeks," "believes," "estimates," "expects," "continues," "projects" and similar references to future periods. Forward-looking statements are based on our current expectations and assumptions regarding capital market conditions, our business, the economy and other future conditions. Because forward-looking statements relate to the future, by their nature, they are subject to inherent uncertainties, risks and changes in circumstances that are difficult to predict. As a result, actual results may differ materially from those contemplated by the forward-looking statements. Important factors that could cause actual results to differ materially from those in the forward-looking statements include regional, national or global political, economic, business, competitive, market and

regulatory conditions, including risks relating to our clinical trials and other factors set forth under the heading "Risk Factors" in the Company's Annual Report on Form 10-K for the year ended December 31, 2022 and subsequent Quarterly Reports on Form 10-Q, as filed with the Securities and Exchange Commission. Any forward-looking statement made in this press release speaks only as of the date on which it is made.

Contact:

Ben Strain, Foghorn Therapeutics Inc. (Media and Investors) <u>bstrain@foghorntx.com</u> Karin Hellsvik, Eoghorn Therapeutics Inc. (Media)

Karin Hellsvik, Foghorn Therapeutics Inc. (Media) khellsvik@foghorntx.com